de

inbu

optionally available:

Details

Air-Kit (TW 236PE-AIR)



TW 250

(4 pcs.)

Transporter adapters

Included:

Bracket for extension

adapter (2 pcs.)

twinbusch.de

Heavy-Line Lift Item No.: TW 250

Description

This professional lift has a lifting capacity of 5.0 t and 3-stage telescopic lifting arms enabling you to lift anything from a small car to a transporter or a camper with a long wheelbase.

Features

- 1A Quality built with CE-Certificate
- Manufactured in accordance to ISO 9001 .
- Column chain guard
- Automatic safety-lock-relase system
- Automatic arm-locking system
- 2 Hydraulic cylinders for powerful lifting and lowering
- Steel cable synchronization
- Special rolled section columns
- 3-stage telescopic lifting arms
- NEW: Anti-Lift-Up-Button, allows you to lower the lift without it having to rise before sinking a 230 V socket placed in the control box.
- NEW: Motor-Cover included
- Stylish design, dust protection and noise reduction
- Optional air connection (Air-Kit) available

Delivery contents

- · Lift incl. Power unit and Motor-Cover
- Heavy duty anchor bolts (12 pcs.) •
- Transporter adapters (4 pcs.)
- . Bracket for extension adapter
- Door protectors | English instruction manual
 - Examination book and CE-Certificate
- Product video online

Note try our technical decision helper (on page 6) before buying your 2-post lift(s)!






Please see our optional

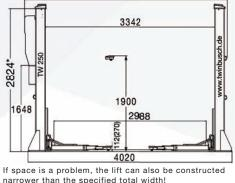
special adapter on page 31!

(1) E-Motor /

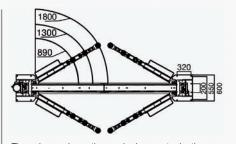
- NEW: Motor-Cover included
- 3-stage telescopic lifting arm
- Automatic arm locking system
- Door protectors
- Automatic safety lock-release
- 40 mm high floor plate
- (7) 2-stage adjustable lifting pads / Transporter adapters
- (8) NEW: Anti-Lift-Up-Button
- (9) NEW: 230 V socket

Dimensions and technical data | The optional base plate reinforcement *The height measurement is without plastic cover (cover is optional)





How it works? Contact us!



Through experience the required concrete depth (foundation requirement of 250 mm) should be met, this must be checked by the customer. If in exceptional cases the foundation requirement is not met, we offer on page 31 a special solution, which can be used with a concrete thickness of 200 mm to 250 mm

Technical Data: TW 250	
Lifting capacity	5000 kg
Lifting height max.	1900 mm/Ad 2080
Lowest lifting point	112 mm
Lifting, lowering time (approx.)	45/30 sec.
Power supply	400 V / 3 Phase
Motor power	2,2 kW
Fusing	16 A / type C
Weight (approx.)	970 kg

Onlineshop: www.twinbusch.de (E-Mail: info@twinbusch.de) Twin Busch GmbH | Amperestr. 1 | D-64625 Bensheim | Tel.: +49 (0) 6251-70585-0 | Fax: +49 (0) 6251-70585-29